

MADP-009989-1443W0

Rev. V1

Features

- Non- Magnetic Construction
- Passivated Chip
- Surface Mount Package
- Thermally Matched Configuration
- Low Capacitance @ 0 V bias
- Low Conductance @ 0 V bias
- Compatible with Automatic Insertion Equipment
- RoHS* Compliant

Applications

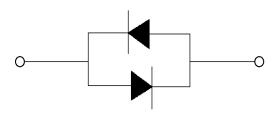
- MRI Receiver Protection
- Body Coil Isolation

Description


The MADP-009989-1443W0 non-magnetic antiparallel diode was designed to protect MRI receivers from high RF energy fields including long RF pulses and RF spike pulses present in most MRI machines. This diode acts as a passive protector (limiter) for the MRI receiver. No forward bias voltage is required to turn on the diode. It is self-biased by the RF transmitter pulse power. A switch driver is not needed for this receiver protection application.

Receiver protector diodes appear directly across the input port of the receiver. They are connected in anti-parallel pairs to limit the RF carrier excursion in both polarities. They must, therefore, exhibit extremely low insertion loss, both in the "on" state (high power present) and the "off" state (receiver power The anti-parallel packaging option eliminates the worry of incorrectly polarized diodes when devices are placed onto the PCB and decreases parasitic capacitance and inductance associated with single packaged diodes.

Functional Schematic



Construction



Ordering Information

Part Number	Package
MADP-009989-1443W0	250 piece reel

^{*} Restrictions on Hazardous Substances, compliant to current RoHS EU directive.



MADP-009989-1443W0

Rev. V'

Electrical Specifications: $T_A = +25$ °C

Parameter	Test Conditions	Units	Min.	Тур.	Max.
Forward Voltage ¹	I_F = 10 mA, T_J = 25°C I_F = 100 mA, T_J = 25°C	V	_	_	1.0 1.2
Reverse Breakdown Voltage ²	I _R = 10 μA	V	75	_	
Reverse Current ²	V _R = 20 V, T _J = 25°C V _R = 50 V, T _J = 25°C	nA	_	_	50 500
Total Capacitance (Single Diode)	V _R = 0 V, 1 MHz	pF	_	1.2	5.0
Conductance (Single Diode)	V _R = 0 V, 64 MHz	μs	_	_	40

^{1.} Short term duration test pulse used to minimize self heating effect.

Absolute Maximum Ratings^{3,4}

Parameter	Absolute Maximum
Junction Temperature	175°C
Peak Repetitive Reverse Voltage Working Peak Reverse Voltage DC Blocking Voltage	75 V
RMS Reverse Voltage	50 V
Forward Current	1000 mA DC
Non-Repetitive Peak Forward Surge Current 8.3 ms Single half sine wave	2.5 A
Operating & Storage Temperature	-65°C to +175°C

^{3.} Exceeding any one or combination of these limits may cause permanent damage to this device.

Thermal Characteristics

Parameter	Test Conditions	Units
Thermal Resistance	Stripline Surface Mount (US) Rθ _{JEC}	20°C/W

^{2.} The reverse breakdown voltage is not measured on Anti-Parallel Pair.

^{4.} MACOM does not recommend sustained operation near these survivability limits.

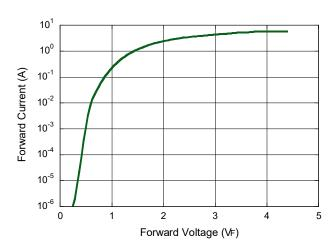


MADP-009989-1443W0

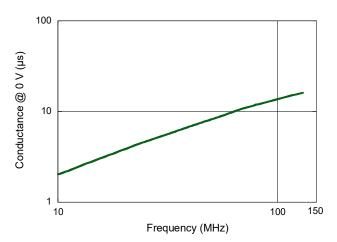
Rev. V

Typical Performance Curves

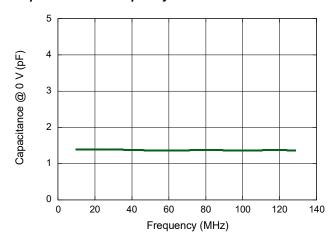
If vs. VF



Conductance vs. Frequency



Capacitance vs. Frequency

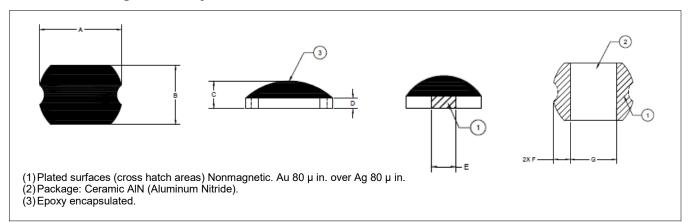




MADP-009989-1443W0

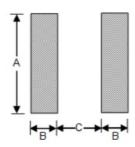
Rev. V

Outline Drawing: Case Style 1443



Dimensions	Min.	Max.
А	0.162	0.178
В	0.112	0.128
С	_	0.055
D	0.017	0.023
E	0.035	0.045
F	Тур.	0.034
G	0.096	0.108

Solder Pad Dimensions



Dimension	Inches	mm
А	0.135	3.43
В	0.045	1.14
С	0.102	2.59



MADP-009989-1443W0

Rev. V

MACOM Technology Solutions Inc. ("MACOM"). All rights reserved.

These materials are provided in connection with MACOM's products as a service to its customers and may be used for informational purposes only. Except as provided in its Terms and Conditions of Sale or any separate agreement, MACOM assumes no liability or responsibility whatsoever, including for (i) errors or omissions in these materials; (ii) failure to update these materials; or (iii) conflicts or incompatibilities arising from future changes to specifications and product descriptions, which MACOM may make at any time, without notice. These materials grant no license, express or implied, to any intellectual property rights.

THESE MATERIALS ARE PROVIDED "AS IS" WITH NO WARRANTY OR LIABILITY, EXPRESS OR IMPLIED, RELATING TO SALE AND/OR USE OF MACOM PRODUCTS INCLUDING FITNESS FOR A PARTICULAR PURPOSE, MERCHANTABILITY, INFRINGEMENT OF INTELLECTUAL PROPERTY RIGHT, ACCURACY OR COMPLETENESS, OR SPECIAL, INDIRECT, INCIDENTAL, OR CONSEQUENTIAL DAMAGES WHICH MAY RESULT FROM USE OF THESE MATERIALS.

MACOM products are not intended for use in medical, lifesaving or life sustaining applications. MACOM customers using or selling MACOM products for use in such applications do so at their own risk and agree to fully indemnify MACOM for any damages resulting from such improper use or sale.