

MAAM-011338

Rev. V2

Features

- 23 dB Gain
- 11 dBm Output P1dB
- 14 dBm Output Power with -6 dBm Input Power
- 3.3 V Drain Supply
- 2 mm, 8 lead PDFN Package
- RoHS* Compliant

Applications

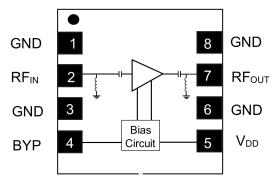
- ISM
- Multimarket

Description

The MAAM-011338 is a Ka-band LO buffer amplifier with an operating frequency range of 27 to 42 GHz. This amplifier typically has 23 dB gain, 12 dBm P1dB, and 14 dBm output power with -6 dBm input power. A 3.3 V supply voltage is required and the typical current draw is only 60 mA.

The MAAM-011338 is designed for Ka-band low noise applications. The 2 mm, 8 lead PDFN package is lead free and RoHS compliant.

Block Diagram



Pin Configuration^{1,2}

Pin #	Function			
1, 3, 6, 8	Ground			
2	RF Input			
4	Bypass			
5	+3.3 V Voltage Supply			
7	RF Output			

1. MACOM recommends connecting unused package pins to ground.

2. The exposed pad centered on the package bottom must be connected to RF, DC and thermal ground.

Ordering Information

Part Number	Package
MAAM-011338-TR1000	1000 piece reel
MAAM-011338-TR3000	3000 piece reel
MAAM-011338-SMB	Sample Board

* Restrictions on Hazardous Substances, compliant to current RoHS EU directive.

1

MACOM Technology Solutions Inc. (MACOM) and its affiliates reserve the right to make changes to the product(s) or information contained herein without notice. Visit <u>www.macom.com</u> for additional data sheets and product information.



MAAM-011338

Rev. V2

Pin Description

Pin #	Name	description	
1, 3, 6, 8	GND	RF and DC Ground. Fused to paddle internally	
2	RF_{IN}	RF Input. DC shorted to ground.	
4	BYP	Requires bypass capacitor.	
5	VDD	+3.3 V Supply Pin. Requires bypass capacitor.	
7	RF _{OUT}	RF Output. DC shorted to ground.	

MACOM Technology Solutions Inc. (MACOM) and its affiliates reserve the right to make changes to the product(s) or information contained herein without notice. Visit <u>www.macom.com</u> for additional data sheets and product information.



MAAM-011338

Rev. V2

AC Electrical Specifications: Freq. = 27 to 42 GHz, $T_A = 25^{\circ}C$, $V_{DD} = +3.3 V$, $Z_0 = 50 \Omega$

Parameter	Test Conditions	Units	Min.	Тур.	Max.
Gain	P _{IN} = -25 dBm, 27 GHz P _{IN} = -25 dBm, 32 GHz P _{IN} = -25 dBm, 37 GHz P _{IN} = -25 dBm, 42 GHz	dB	19.0 13.5 15.0 16.0	26.5 25.0 26.0 23.0	_
Gain Flatness	P _{IN} = -25 dBm	dB	—	+/-1	—
Input Return Loss	P _{IN} = -25 dBm	dB	—	13	—
Output Return Loss	P _{IN} = -25 dBm	dB	—	13	—
P1dB	P _{IN} = -25 dBm	dBm		12	_
Output Power	$P_{IN} = -6 \text{ dBm}, 27 \text{ GHz}$ $P_{IN} = -6 \text{ dBm}, 32 \text{ GHz}$ $P_{IN} = -6 \text{ dBm}, 37 \text{ GHz}$ $P_{IN} = -6 \text{ dBm}, 42 \text{ GHz}$	dBm	10.5 8.0 8.0 9.5	16.5 15.0 15.5 15.5	_
Power Flatness	P _{IN} = -6 dBm	dB	—	+/-0.5	—
IP3	P _{IN} = -28 dBm/tone, 10 MHz Spacing	dBm	—	22	—

DC Electrical Specifications: V_{cc} = +3.3

Parameter	Test Conditions	Units	Min.	Тур.	Max.
DC Current (I _{DQ})	P _{IN} = -25 dBm	mA	_	60	75
DC Current (I _{DD})	P _{IN} = -6 dBm	mA	_	80	—

MACOM Technology Solutions Inc. (MACOM) and its affiliates reserve the right to make changes to the product(s) or information contained herein without notice. Visit <u>www.macom.com</u> for additional data sheets and product information.



MAAM-011338

Rev. V2

Recommended Operating Conditions

Parameter	Symbol	Unit	Min.	Тур.	Max.
RF Input Power	-	dBm	-25	-6	-4
DC Supply	V _{DD}	V	—	3.3	4
Junction Temperature	TJ	°C	—	—	+160
Operating Temperature ⁹	T _C	°C	-40		+85

Absolute Maximum Ratings^{5,6}

Parameter	Symbol	Unit	Min.	Max.
RF Input Power	-	dBm	_	13
DC Supply	V _{DD}	V	_	4
Junction Temperature ^{7,8}	TJ	°C	_	+170
Operating Temperature ⁹	T _C	°C	-55	+125
Storage Temperature	-	°C	-55	+150

5. Exceeding any one or combination of these limits may cause permanent damage to this device.

6. MACOM does not recommend sustained operation near these survivability limits.

7. Operating at nominal conditions with $T_J \le +160C$ will ensure MTTF > 1 x 10^6 hours.

 Junction Temperature (T_J) = T_C + Θjc * ((V * I) - (P_{OUT} - P_{IN})) Typical thermal resistance (Θjc) = 275 °C/W.

T_J = 79.45°C @ 3.3 V, 60 mA

b) For T_C = +85°C,

T_J = 136.73 °C @ 3.3V, 57 mA

9. Operating temperature is defined at the back of device paddle.

Handling Procedures

Please observe the following precautions to avoid damage:

Static Sensitivity

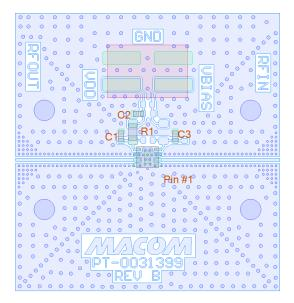
These electronic devices are sensitive to electrostatic discharge (ESD) and can be damaged by static electricity. Proper ESD control techniques should be used when handling these Class 1C HBM and Class C3 CDM devices.

MACOM Technology Solutions Inc. (MACOM) and its affiliates reserve the right to make changes to the product(s) or information contained herein without notice. Visit <u>www.macom.com</u> for additional data sheets and product information.



MAAM-011338 Rev. V2

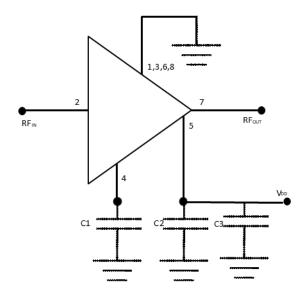
PCB Layout



Parts List

Part	Value	Case Style
C1, C3	100 pF	0402
C2	1000 pF	0402
R1	0 Ω	0603

Application Schematic

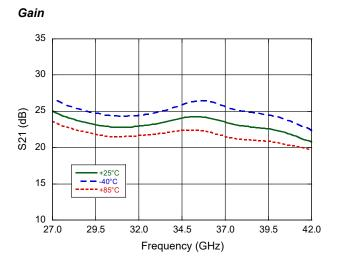


MACOM Technology Solutions Inc. (MACOM) and its affiliates reserve the right to make changes to the product(s) or information contained herein without notice. Visit <u>www.macom.com</u> for additional data sheets and product information.

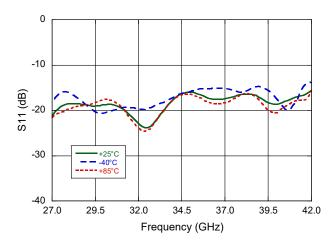


MAAM-011338 Rev. V2

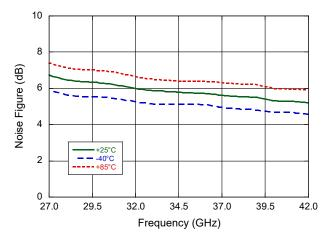
Typical Performance Curves



Input Return Loss

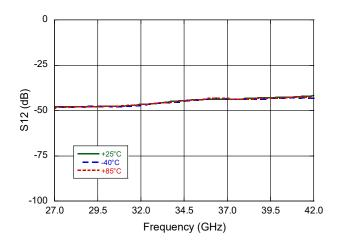


Noise Figure

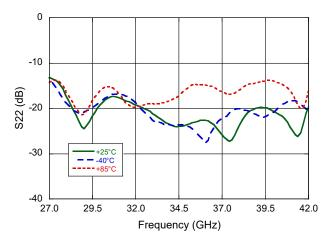


6

Reverse Isolation



Output Return Loss

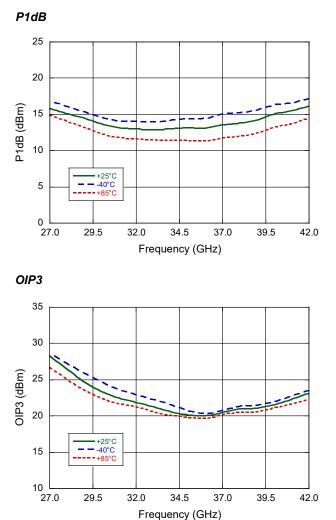


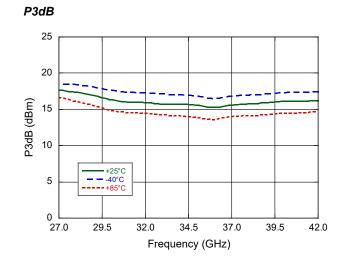
MACOM Technology Solutions Inc. (MACOM) and its affiliates reserve the right to make changes to the product(s) or information contained herein without notice. Visit <u>www.macom.com</u> for additional data sheets and product information.



MAAM-011338 Rev. V2







7

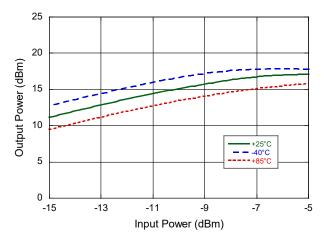
MACOM Technology Solutions Inc. (MACOM) and its affiliates reserve the right to make changes to the product(s) or information contained herein without notice. Visit <u>www.macom.com</u> for additional data sheets and product information.



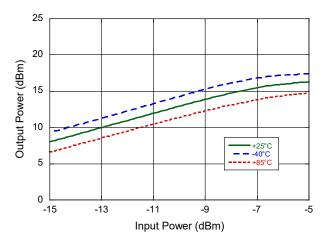
MAAM-011338 Rev. V2

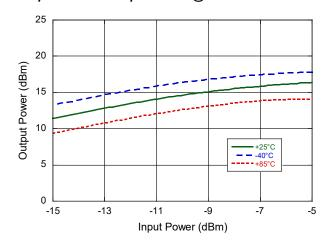
Typical Performance Curves

Output Power vs. Input Power @ 27 GHz



Output Power vs. Input Power @ 42 GHz





Output Power vs. Input Power @ 35 GHz

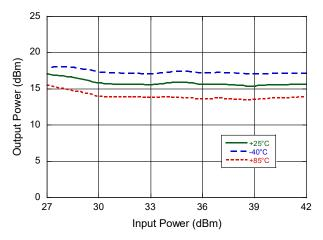
MACOM Technology Solutions Inc. (MACOM) and its affiliates reserve the right to make changes to the product(s) or information contained herein without notice. Visit <u>www.macom.com</u> for additional data sheets and product information.



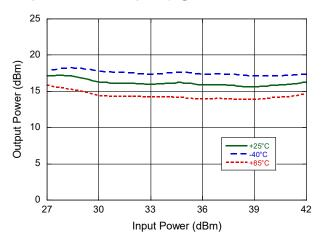
MAAM-011338 Rev. V2

Typical Performance Curves

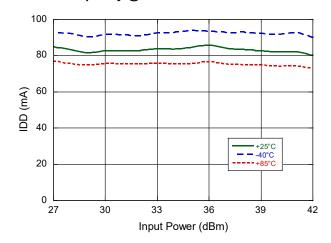
Output Power vs. Frequency @ P_{IN} = -6 dBm



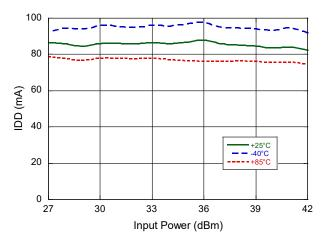
Output Power vs. Frequency @ P_{IN} = -5 dBm



IDD vs. Frequency @ P_{IN} = -6 dBm



IDD vs. Frequency @ P_{IN} = -5 dBm



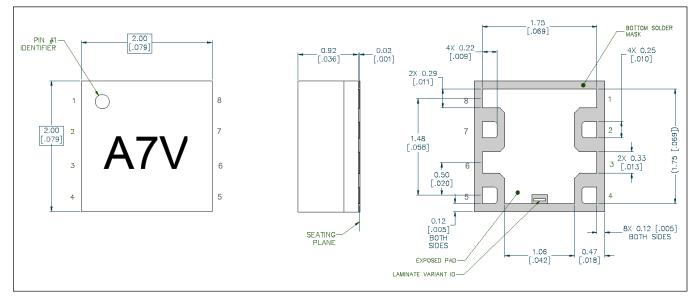
MACOM Technology Solutions Inc. (MACOM) and its affiliates reserve the right to make changes to the product(s) or information contained herein without notice. Visit <u>www.macom.com</u> for additional data sheets and product information.



MAAM-011338

Rev. V2

Lead-Free 2 mm, 8-Lead PDFN Package[†]



† Reference Application Note S2083 for lead-free solder reflow recommendations. Meets JEDEC moisture sensitivity level 3 requirements. Plating is 100% matte tin over copper.

10

MACOM Technology Solutions Inc. (MACOM) and its affiliates reserve the right to make changes to the product(s) or information contained herein without notice. Visit www.macom.com for additional data sheets and product information.



MAAM-011338 Rev. V2

MACOM Technology Solutions Inc. ("MACOM"). All rights reserved.

These materials are provided in connection with MACOM's products as a service to its customers and may be used for informational purposes only. Except as provided in its Terms and Conditions of Sale or any separate agreement, MACOM assumes no liability or responsibility whatsoever, including for (i) errors or omissions in these materials; (ii) failure to update these materials; or (iii) conflicts or incompatibilities arising from future changes to specifications and product descriptions, which MACOM may make at any time, without notice. These materials grant no license, express or implied, to any intellectual property rights.

THESE MATERIALS ARE PROVIDED "AS IS" WITH NO WARRANTY OR LIABILITY, EXPRESS OR IMPLIED, RELATING TO SALE AND/OR USE OF MACOM PRODUCTS INCLUDING FITNESS FOR A PARTICULAR PURPOSE, MERCHANTABILITY, INFRINGEMENT OF INTELLECTUAL PROPERTY RIGHT, ACCURACY OR COMPLETENESS, OR SPECIAL, INDIRECT, INCIDENTAL, OR CONSEQUENTIAL DAMAGES WHICH MAY RESULT FROM USE OF THESE MATERIALS.

MACOM products are not intended for use in medical, lifesaving or life sustaining applications. MACOM customers using or selling MACOM products for use in such applications do so at their own risk and agree to fully indemnify MACOM for any damages resulting from such improper use or sale.

¹¹

MACOM Technology Solutions Inc. (MACOM) and its affiliates reserve the right to make changes to the product(s) or information contained herein without notice. Visit <u>www.macom.com</u> for additional data sheets and product information.