# Two-Stage Low Noise Amplifier 1.8 - 4.2 GHz



MAAL-011216

Rev. V2

#### Features

- Broadband 2-Stage LNA
- Gain: 36.2 dB @ 2.5 GHz 37.1 dB @ 3.75 GHz
- Noise Figure: 0.65 dB @ 2.5 GHz 0.75 dB @ 3.75 GHz
- Single 5 V Supply
- Power Down pin with 1.8 V logic
- Low DC Current: 100 mA
- Lead-Free 3 mm 16 Lead QFN Package
- RoHS\* Compliant

#### **Applications**

- 5G Macro and Massive MIMO
- Wireless Infrastructure
- General purpose wireless
- TDD or FDD systems

#### Description

The MAAL-011216 is a compact surface mount, highly integrated 2-stage low noise amplifier (LNA). This LNA is housed in a lead-free 3 mm 16-lead QFN plastic package.

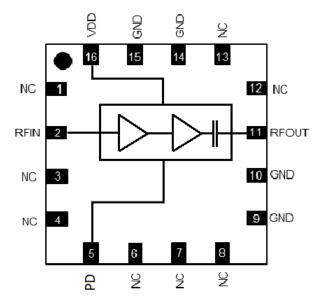
This device features low noise figure, high gain and low power consumption. The LNA requires a single 5 V supply and the Power Down pin is 1.8 V CMOS compatible.

#### Ordering Information<sup>1</sup>

Part Number	Package
MAAL-011216-TR1000	1000 piece reel
MAAL-011216-001SMB	Sample Board

1. Reference Application Note M513 for reel size information.

#### **Functional Schematic**



# Pin Configuration<sup>2</sup>

Pin #	Pin Name	Description
1, 3, 4, 6 - 8, 12, 13	NC	Internally No Connect
2	RFIN	RF Input
5	PD	Logic Power Down
9, 10, 14, 15	GND	Ground
11	RFOUT	RF Output (DC Blocked)
16	VDD	Supply Voltage
17	Paddle <sup>3</sup>	Ground

2. MACOM recommends connecting N/C pin to ground.

The exposed pad centered on the package bottom must be connected to PCB ground with low electrical and thermal resistances.

MACOM Technology Solutions Inc. (MACOM) and its affiliates reserve the right to make changes to the product(s) or information contained herein without notice. Visit <u>www.macom.com</u> for additional data sheets and product information.

For further information and support please visit: <u>https://www.macom.com/support</u>



# MAAL-011216

Rev. V2

# DC Electrical Specifications: $T_c = 25^{\circ}C$ , $V_{DD} = 5 V$ , $Z_0 = 50 \Omega$

Parameter	Test Conditions	Units	Min.	Тур.	Max.
Supply Voltage	—	V	4.75	5	5.25
Supply Current	LNA ON Mode Disable Mode	mA		100 1.5	_
Power Down Control Voltage	LNA ON Mode Disable Mode	V	1.073 -0.3	1.8 0	2.5 0.683
Power Down Logic Input Current	LNA ON Mode Disable Mode	μA		40 -2	_

### AC Electrical Specifications: $P_{IN}$ = -30 dBm, $T_C$ = +25°C, $V_{DD}$ = 5 V, $Z_0$ = 50 $\Omega$

Parameter	Test Conditions	Units	Min.	Тур.	Max.
Gain	2.5 GHz 3.75 GHz	dB	33.0 34.0	36.2 37.1	_
Gain Variation	Over Temperature	dB/°C	—	0.01	—
Gain Flatness	2.5 GHz, 200 MHz BW 3.75 GHz, 600 MHz BW	dB	_	0.25 0.45	—
Noise Figure	2.5 GHz 3.75 GHz	dB	_	0.65 0.75	—
Noise Figure Variation	Over Temperature, 2.5 GHz Over Temperature, 3.75 GHz	dB/°C		0.003 0.004	_
Input IP3	P <sub>IN</sub> /tone = -30 dBm, Tone Delta = 2 MHz, 2.5 GHz 3.75 GHz	dBm		-1.5 -3	_
Input P1dB	2.5 GHz 3.75 GHz	dBm	_	-16 -17	—
Input Return Loss	2.5 GHz 3.75 GHz	dB	_	-13.5 -13.5	_
Output Return Loss	2.5 GHz 3.75 GHz	dB	_	-12.0 -13.0	_
Reverse Isolation	RFOUT to RFIN 2.5 GHz 3.75 GHz	dB	_	42.0 43.5	_

MACOM Technology Solutions Inc. (MACOM) and its affiliates reserve the right to make changes to the product(s) or information contained herein without notice. Visit <u>www.macom.com</u> for additional data sheets and product information.



# Transient Electrical Specifications:

# Freq. = 2.5 GHz, $P_{IN}$ = -30 dBm, $T_C$ = 25°C, $V_{DD}$ = 5 V, $Z_0$ = 50 $\Omega$

Parameter	Test Conditions	Units	Min.	Тур.	Max.
LNA ON Settling Time	Gain shall be within 0.1dB deviation from final value	μs	_	0.3	_
LNA OFF Settling Time	Power shall be within 10% from final value	μs	_	0.1	_

# Power Down Truth Table

PD Control	
LNA ON Mode	Logic Low or Open
Disable Mode	Logic High

#### **Recommended Operating Conditions**

Parameter	Operation Conditions
DC Supply VDD	4.75 V to 5.25 V
Case Temperature (T <sub>C</sub> ) <sup>4</sup>	-40°C to +115°C

# Handling Procedures

Please observe the following precautions to avoid damage:

#### **Static Sensitivity**

These electronic devices are sensitive to electrostatic discharge (ESD) and can be damaged by static electricity. Proper ESD control techniques should be used when handling these HMB Class 1B and CDM Class C3 devices.

Parameter	Rating	Standard
Human Body	500 V	ESDA/JEDEC
Model (HBM)	(Class 1B)	JS-001
Charged Device	1000 V	ESDA/JEDEC
Model (CDM)	(Class C3)	JS-002

# Absolute Maximum Ratings<sup>5,6</sup>

Parameter	Unit
Input Average Power	20 dBm
DC Supply VDD	-0.5 V to 5.5 V
Logic Control Voltage	-0.5 V to 2.75 V
Junction Temperature <sup>7,8</sup>	+150°C
Storage Temperature	-55°C to +150°C

4.  $T_C$  is defined by exposed paddle temperature.

5. Exceeding any one or combination of these limits may cause permanent damage to this device.

6. MACOM does not recommend sustained operation near these survivability limits.

7. Operating at nominal conditions with  $T_J \le +150^{\circ}C$  (LNA ON Mode) will ensure MTTF >> 1 x 10<sup>6</sup> hours.

- 8. Junction Temperature  $(T_J) = T_C + \Theta jc^* (V * I)$ Typical thermal resistance  $(\Theta jc) = 33.4$  °C/W.
  - a) For  $T_c = +25^{\circ}C$ ,

b) For T<sub>c</sub> = +115°C, T<sub>J</sub> = 131.7 °C @ 5 V, 110 mA

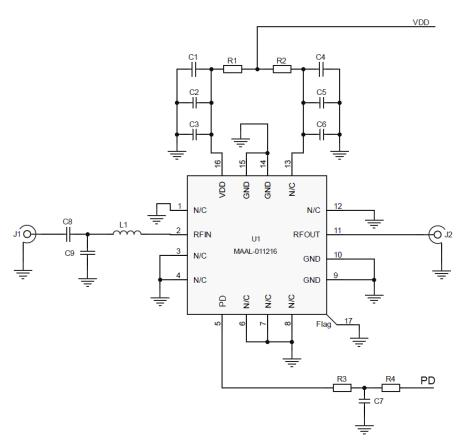
3

MACOM Technology Solutions Inc. (MACOM) and its affiliates reserve the right to make changes to the product(s) or information contained herein without notice. Visit www.macom.com for additional data sheets and product information.




MAAL-011216 Rev. V2

#### **Application Schematic**



#### Sample Board Layout



#### **Parts List**

Schematic Component	Component Value
C1	10 µF
C2	10 nF
C3	470 pF
C4-C6, R2	DNP
C7	5 pF
C8	27pF
R1, L1	0R
R3	100 Ω
R4	1 kΩ

4

MACOM Technology Solutions Inc. (MACOM) and its affiliates reserve the right to make changes to the product(s) or information contained herein without notice. Visit <u>www.macom.com</u> for additional data sheets and product information.

For further information and support please visit: <u>https://www.macom.com/support</u>

# Two-Stage Low Noise Amplifier 1.8 - 4.2 GHz

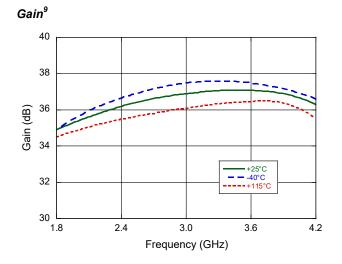


+25°C -40°C +115°C

3.6

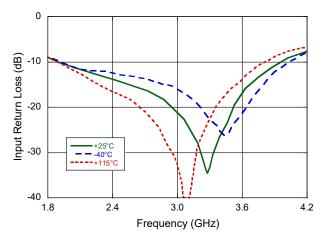
4.2

#### MAAL-011216 Rev. V2



#### Typical Performance Curves: $P_{IN} = -30 \text{ dBm}, V_{DD} = 5 \text{ V}, Z_0 = 50 \Omega$

Input Return Loss



Output Return Loss

2.4

Noise Figure<sup>9</sup>

1.5

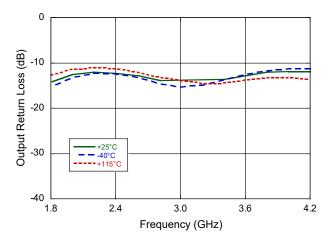
1.0

0.5

0.0

1.8

Noise Figure (dB)



3.0

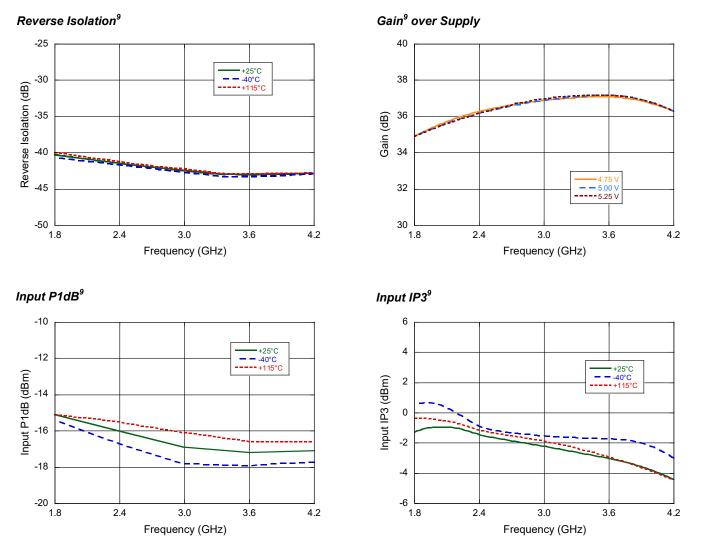
Frequency (GHz)

MACOM Technology Solutions Inc. (MACOM) and its affiliates reserve the right to make changes to the product(s) or information contained herein without notice. Visit <u>www.macom.com</u> for additional data sheets and product information.



#### MAAL-011216 Rev. V2

# Typical Performance Curves: $P_{IN}$ = -30 dBm, $V_{DD}$ = 5 V, $Z_0$ = 50 $\Omega$



9. For gain, noise figure, reverse isolation, P1dB and IP3 plots, RF trace and connector losses are de-embedded.

MACOM Technology Solutions Inc. (MACOM) and its affiliates reserve the right to make changes to the product(s) or information contained herein without notice. Visit <u>www.macom.com</u> for additional data sheets and product information.

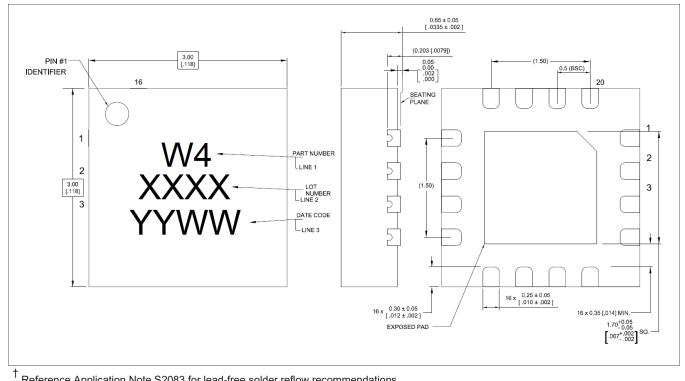
For further information and support please visit: <u>https://www.macom.com/support</u>

# Two-Stage Low Noise Amplifier 1.8 - 4.2 GHz



MAAL-011216 Rev. V2

#### Lead-Free 3 mm 16-Lead QFN<sup>†</sup>



Reference Application Note S2083 for lead-free solder reflow recommendations. Meets JEDEC moisture sensitivity level 1 requirements in accordance to JEDEC J-STD-020D. Plating is NiPdAu over Copper

MACOM Technology Solutions Inc. (MACOM) and its affiliates reserve the right to make changes to the product(s) or information contained herein without notice. Visit <u>www.macom.com</u> for additional data sheets and product information.

For further information and support please visit: <u>https://www.macom.com/support</u>

7



MAAL-011216 Rev. V2

MACOM Technology Solutions Inc. ("MACOM"). All rights reserved.

These materials are provided in connection with MACOM's products as a service to its customers and may be used for informational purposes only. Except as provided in its Terms and Conditions of Sale or any separate agreement, MACOM assumes no liability or responsibility whatsoever, including for (i) errors or omissions in these materials; (ii) failure to update these materials; or (iii) conflicts or incompatibilities arising from future changes to specifications and product descriptions, which MACOM may make at any time, without notice. These materials grant no license, express or implied, to any intellectual property rights.

THESE MATERIALS ARE PROVIDED "AS IS" WITH NO WARRANTY OR LIABILITY, EXPRESS OR IMPLIED, RELATING TO SALE AND/OR USE OF MACOM PRODUCTS INCLUDING FITNESS FOR A PARTICULAR PURPOSE, MERCHANTABILITY, INFRINGEMENT OF INTELLECTUAL PROPERTY RIGHT, ACCURACY OR COMPLETENESS, OR SPECIAL, INDIRECT, INCIDENTAL, OR CONSEQUENTIAL DAMAGES WHICH MAY RESULT FROM USE OF THESE MATERIALS.

MACOM products are not intended for use in medical, lifesaving or life sustaining applications. MACOM customers using or selling MACOM products for use in such applications do so at their own risk and agree to fully indemnify MACOM for any damages resulting from such improper use or sale.

<sup>8</sup> 

MACOM Technology Solutions Inc. (MACOM) and its affiliates reserve the right to make changes to the product(s) or information contained herein without notice. Visit <u>www.macom.com</u> for additional data sheets and product information.